

WORLD JOURNAL OF PHARMACEUTICAL AND MEDICAL RESEARCH

www.wjpmr.com

SJIF Impact Factor: 5.922

<u>Review Article</u> ISSN 2455-3301 WJPMR

A REVIEW ARTICLE ON ANTI-VIRAL AND ANTI-INFLAMMATORY TREATMENTS COVID-19

^{*1}Mashirah Rahman, ²Himanchal Sharma and ³Muskanbhardwaj

¹M. Pharmscholar, Iimt College of Medical Science, Iimt University Ganganagar Meerut. ²Associate Professor, Iimt College of Medical Science, Iimt University Ganganagar Meerut. ³Assistant Professor, Iimt College of Medical Science, Iimt University Ganganagar Meerut.

*Corresponding Author: Mashirah Rahman M. Pharmscholar, Iimt College of Medical Science, Iimt University Ganganagar Meerut.

Article Received on 25/06/2023

Article Revised on 15/07/2023

Article Accepted on 04/08/2023

ABSTRACT

The global health and economic systems experienced an extraordinary destabilisation in 2020 as a result of the COVID-19 epidemic. Due of COVID-19's quick spread and potentially fatal effects, it has become necessary to evaluate repurposed medications by looking into treatments already used for other reasons, including antiviral and anti-inflammatory treatment therapy. The global COVID-19 pandemic, which is marked by severe morbidity and mortality, has spread widely. The unchecked inflammatory processes that SARS-CoV-2 infected individuals experienced may be one of the notable dangers connected to death. Since there are no particular medications, it is urgently necessary to employ safe and efficient treatment methods in order to reduce viral damage and alleviate severe inflammation at the same time. Both extreme intense respiratory disorder (SARS) and Covid illness 2019 (Coronavirus) are recognized by an over-the-top provocative reaction; be that as it may, for SARS, the viral burden isn't related with the seriousness of side effects.

KEYWORD: COVID-19, SARS, Overexuberant, anti-viral, anti-inflammation, exploiting.

INTRODUCTION

After Center East respiratory condition Covid (MERS) and extreme intense respiratory disorder Covid (SARS), the novel Covid (SARS-CoV-2) is an encased infection with a solitary abandoned RNA genome. People who are contaminated with SARS-CoV-2 experience extreme respiratory issues and side effects like pneumonia. Contrasted with SARS and MERS, SARS-CoV-2 has a high contagiousness and irresistibleness. Among SARS-CoV-2 patients, intense respiratory trouble disorder (ARDS) is the main source of death. One of the key instruments causing ARDS is cytokine storm.^[2] At the point when SARS-CoV contamination happened, the resistant framework delivered a lot of supportive of incendiary middle people and chemokines because of the foundational fiery reaction. Patients with SARS-CoV-2 infection had considerably less CD4+ and CD8+ T cells as humoral responses in their peripheral blood. The biggest risk for SARS-CoV-2 infection is among the elderly and those with serious chronic illnesses such cancer, diabetes, and hypertension.^[3] The human angiotensin-changing over chemical 2 (ACE2) receptors, which are profoundly communicated in various tissues including the lung, cerebrum, kidney. and gastrointestinal system, can be bound to the SARS-CoV-2 receptor-restricting space with a serious level of liking.

In the intense period of SARS-CoV disease, CD4+ and CD8+ Immune system microorganism decrease happens.^[4]

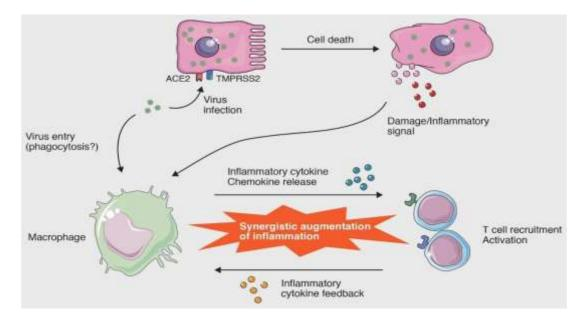
It has been proposed that the therapy approaches centred on antiviral medicines may minimise the inflammatory responses and ease SARS-CoV-2 symptoms. There have been claims that flavonoids and other biological chemicals have antiviral, anti-inflammatory, antioxidant, and other medicinal characteristics.^[5]

The global spread of the 2019 coronavirus illness (COVID-19) has had a significant impact on both the global economy and health. In severe COVID-19 individuals, excessive host inflammation is likely to proceed further into acute respiratory distress syndrome (ARDS) and multiorgan failure, ultimately resulting in death. However, the present administration is helpful and does not use specialised COVID-19 medication.^[6] Therefore, it is critically necessary to develop safe and efficient therapeutic methods that can simultaneously lessen viral harm and manage the excessive immune response COVID-19 is known for.

A gigantic risk to human civilisation, the momentum Covid illness 2019 (Coronavirus) pandemic is welcomed on by the serious intense respiratory condition Covid 2 (SARS-CoV-2). In excess of 12 million Coronavirus cases have been affirmed as of July 11, 2020, and in excess of 500, 000 individuals had died. The most successive signs and side effects of Coronavirus are fever, dry hack, dyspnea, chest distress, depletion, and myalgia. Less often seen symptoms include headache, dizziness, stomach pain, diarrhoea, nausea, and vomiting. Despite the fact that the majority of SARS-CoV-2 infections are asymptomatic or have minor clinical symptoms, 20.3% of hospitalised patients need to be admitted to ICU, placing a huge load on the healthcare system.^[7] The deregulation of the host immune response seems to have a role in the severity of the illness. SARS-CoV-2 has a greater basic reproductive number (R0) than SARS-CoV, which as of April 13, 2020, has a death rate of up to 6.2%.

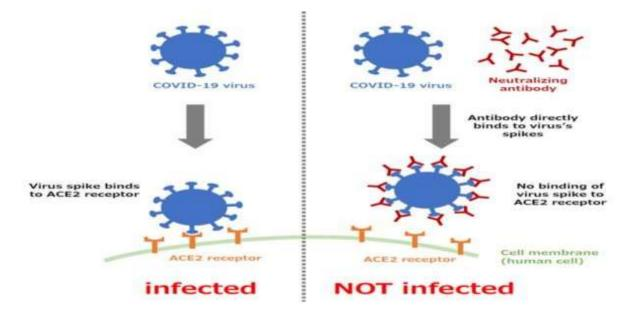
MECHANISMOFANTI-INFLAMMATORY

A human inflammatory and infectious condition called COVID-19 is connected to SARS-CoV-2 infection. many people who are infected with SARS-CoV-2 do not exhibit any symptoms or only exhibit minor flu-like illness symptoms and gained immunity to the novel betacoronavirus. But 10 to 15 percent of patients^[8] ultimately develop severe pneumonia and respiratory distress and need to be sent to the intensive care unit (ICU). Nearly 25 to 30 percent of patients who are admitted to the ICU pass away. A quick popular pneumonia with huge hypoxemia and interstitial lung infection might foster after a hatching period and 7 to 10 days of side effects. this pneumonia is linked to virus infection as well as cytokine storm and the immune^[9]



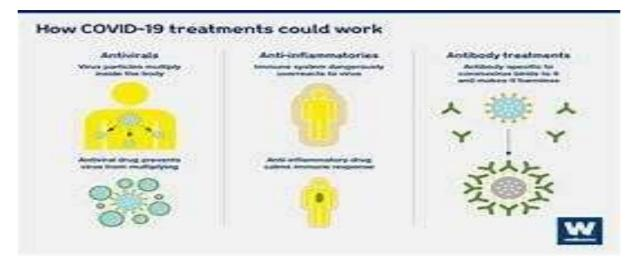
Mechanismofanti-Viral

Antiviral prescription improvement strategies depend on two methodologies: focusing on the actual infections or host cell parts. antiviral meds that straightforwardly target infections incorporate infection connection inhibitors, infection passage inhibitors, uncoating inhibitors, polymerase inhibitors, protease inhibitors, nucleoside and nucleotide turn around transcriptase inhibitors, and integrase inhibitors. Protease inhibitors (ritonavir, atazanavir, and darunavir), viral DNA inhibitors polymerase (acyclovir, tenofovir, valganciclovir, and valacyclovir), and integrase inhibitors (raltegravir) are among the Main 200 Medications by deals during the 2010s. Numerous viral ailments actually need effective antiviral treatment.[11] There are, be that as it may, a couple of meds for herpesviruses, various for flu, and a few novel antiviral specialists for treating hepatitis C and HIV disease. The activity system of antiviral meds depends on their change to triphosphate when viral DNA amalgamation is repressed. An examination of the activity systems of realized antiviral medications reasoned that they can expand the cell's protection from an infection (interferons), smother infection adsorption in the cell or its dispersion into the cell and its deproteinisation cycle in the cell (amantadine), and hinder nucleic corrosive blend¹ (antimetabolites).



Treatment

Coronavirus and its ramifications have been treated with medications and medicines.^[9] All Coronavirus patients hospitalized ought to be given low sub-atomic weight heparin (LMWH) or unfractionated heparin at the suggested doses for venous thromboembolism anticipation. In the event that anticoagulation is contraindicated, patients ought to be treated with lower leg pressure.^[2] Mesenchymal undifferentiated organism (MSC)- based immunomodulation treatment has been introduced as a suitable helpful strategy for the counteraction and treatment of cytokine tempest and plausible lung fibrosis following Coronavirus pneumonia. Numerous preliminaries are presently being led to this end, with the end that IV transplantation of MSCs was protected and successful in patients with Coronavirus pneumonia, especially in those in basic condition.^[10] In any case, there are as of now no approved MSC-based medicines for the anticipation or potentially treatment of Coronavirus patients, albeit starter clinical preliminary results are promising. Invulnerable plasma bonding, a sort of detached inoculation, is an old strategy of treating various sicknesses.^[8] Experience with SARS-CoV contamination shown that this prescription may be successful when controlled to the right quiet or even to relatives really focusing on Coronavirus patients at home. Be that as it may, in view of SARS-CoV and MERS-CoV disease information, there is a capability of immunizer interceded sickness upgrade after hyperimmune globulin bonding.^[10]



CONCLUSION

The U.S. Food and Drug Administration (FDA) no doubt approved Pfizer's antiviral coronavirus drug Paxlovid on December 22, 2021. According to preliminary information from the off-label agency, it took no less than 5 days for the onset of any side effect. The drug reduces the likelihood of hospitalization or death in highrisk patients by 88% compared to the wrong treatment. . On December 23, Merck Sharp and Dohme (MSD) received FDA approval for molnupiravir, a second oral antiviral drug. In a preliminary phase 3 study of 1, 433 people with mild to direct coronavirus and at least one risk factor for serious disease, treatment with molnupiravir reduced the likelihood of hospitalization or death by 30% within at least 3 days of the onset of an adverse drug event to wrong treatment. Remdesivir was recently shown to shorten recovery times in patients hospitalized with the coronavirus. According to preliminary information from a month earlier, he is also strong at the beginning of the course of the disease. Treatment with remdesivir approximately 7 days after the onset of adverse events reduced the risk of hospitalization or death by 87% compared to sham treatment in non-hospitalized coronavirus patients at high risk of terminal illness. According to research and our observations, extreme patients often collapse unexpectedly within 14 days of onset, and prompt initiation of a sedative prescription within this moderately limited time frame is likely to result in an excellent recovery response.

REFRENCE

- 1. MalikYS, SircarS, BhatS, SharunK, Dhama K, DadarM, etal. Emerging novelcoronavirus (2019-CoV)—currentscenario, evolutionary perspective based on genomean alysis and recent developments. *Veterinar Quarter*, 2020; 40(1): 68-76.
- Shanmugaraj B, Malla A, Phoolcharoen W. Emergence of novel coronavirus 2019-n CoV: Needfor rapidvaccine and biologics development. *Pathogens*, 2020; 9(2): 148.
- Richardson P, GriffinI, Tucker C, etal. Baricitinib aspotenti altreatment for 2019-n CoVacute respiratory disease. Lancet, 2020; 395: 497–506.
- 3. SeglerMHS, PreussM, WallerP. Planning chemical syntheses with deep neural networks and symbolic AI. Nature, 2018; 555: 604–10.
- 4. Bekerman E, Neveu G, ShullaA, et al.
- Zhou P, Yang XL, Wang XG, Hu B, Zhang L, Zhang W, et al. A pneumonia outbreak associated with a new coronavirus of probablebatorigin. Nature, 2020; 579: 270–3.
- Lan J, GeJ, YuJ, Shan S, ZhouH, FanS, etal. Structure of the SARS CoV-2 spikereceptor-binding doma in bound to theACE2 receptor. Nature, 2020; 581: 215–20.
- Vabret N, Britton GJ, Gruber C, Hegde S, Kim J, Kuksin M, etal. Immunology of COVID-19: currentstateofthescience. Immunity, 2020; 52: 910– 41. 9. ZhouF, YuT, DuR, FanG, LiuY, L.
- Asselah, T.; Durantel, D.; Pasmant, E.; Lau, G.; Schinazi, R. F. COVID-19: Discovery, Diagnosticsand Drug Development. J. Hepatol, 2021; 74: 168–184.
- Qin, M.; Cao, Z.;Wen, J.;Yu, Q.;Liu, C.;Wang, F.; Zhang, J.;Yang, F.;Li, Y.; Fishbein, G.;Yan, S.;Xu, B.;Hou, Y.;Ning, Z.;Nie, K.;Jiang, N.;Liu, Z.;Wu, J.; Yu, Y.;Li, H.;Zheng, H.;Li, J.;Jin, W.;Pang, S.;Wang, S.;Chen, J.;Gan, Z.;He, Z.; Lu, Y. An Antioxidant Enzyme Therapeutic for COVID-19. Adv. Mater, 2020; 2004901.
- 10. Jose, R.J.; Manuel, A.COVID-19 Cytokine Storm:

L

theInterplay Between Inflammation and Coagulation. Lancet Respir. Med, 2020; 8: e46–e47.

 Hu, T.Y.; Frieman, M.; Wolfram, J. Insights from Nanomedicineinto Chloroquine Efficacy Against COVID-19. Nat. Nanotechnol, 2020; 15: 247–249.