

# WORLD JOURNAL OF PHARMACEUTICAL AND MEDICAL RESEARCH

www.wjpmr.com

SJIF Impact Factor: 5.922

Review Article
ISSN 2455-3301
WJPMR

# ROLE OF YESHTIMADHU [GLYCYRRHIZA GLABRA LINN] IN CERVICAL EROSION

Dr. Rohini Shivrup Despande\*<sup>1</sup>, Dr. Yuvraj Devane<sup>2</sup> and Dr. L.B. Patil<sup>2</sup>

<sup>1</sup>Pg Scholar, <sup>2</sup>Professor, <sup>3</sup>H.O.D and Guide, Department of Dravyagun Vidnyan, Yashvant Ayurved College, Kodoli, Kolhapur.

\*Corresponding Author: Dr. Rohini Shivrup Despande

Pg Scholar, Department of Dravyagun Vidnyan, Yashvant Ayurved College, Kodoli, Kolhapur.

Article Received on 10/05/2022

Article Revised on 31/05/2022

Article Accepted on 21/06/2022

#### **ABSTRACT**

Glycyrrhiza glabra Linn (Yashtimadhu) is a perennial herb Phalasarpighrita, Khadiragulikaf tcommonly known as liquorice. The drug is used in many Ayurvedic formulations like Dasamoolarishta,, Madhuyastyaditaila etc. Ascertaining the identity, genuineness and purity of herbal drugs Has an important role in the maintenance of the quality oAswagandharishta, he drug and its formulations.

#### KEYWORDS:- 1. Yasthimadhu

- 2. Glycyrrhiza glabra (yashtimadhu)
- 3. Cervical erosion
- O Yashtimadhu (Glycyrrhiza glabra Linn)is a tall perennial herb or under shrubmainly distributed in subtropical and warm temperate regions. The root of this plant has been used in India since time immemorial. It is effectively proved with properties such as memory enhancing activity1, antioxidantactivity2anti-microbialactivity, anti-stress, anti-ulcer, anti inflammatory, anti-allergic, antidiabetic etc.
- The objective of the present study is to evhuate role of yashtimadhu (Glycyrrhiza glabra Linn) in cervical erosion.

## MATERIALS AND METHODS

Collection of drug Preparation of sample drug

## YESHTIMADHU

यष्टी हिमा गुरुः स्वाद्वी चक्षुष्या बलवर्णकृत् । सुस्निग्धा शुक्रला केश्या स्वर्या पित्तानिलास्त्रजित् । व्रणशोथविषच्छर्दितृष्णाग्लानिक्षयापहा ॥१४६॥

• Ras-madhura, virya-shita,snigadha-gun aslyane garbhashay mukha vran, daah, pittashaman karma karun vranropan karma karte..

Snigdha gunane vatshaman, kaphavardhan- karun mans poshanane vranaropan karya karte



Fig 2. Root of Glycyrrhiza glabra Linn

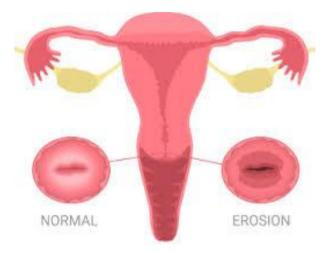
www.wjpmr.com Vol 8, Issue 7, 2022. ISO 9001:2015 Certified Journal 104



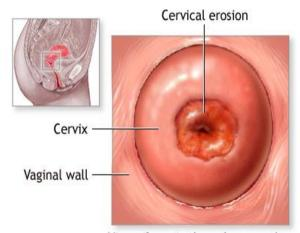
Fig 1. Glycyrrhiza glabra Linn

#### CERVICAL EROSIONS

- O Cervical erosion, ulceration of the lining of the uterine cervix made evident by bright red or pink spots around its opening. The cervix is the part of the uterus (womb) whose tip projects into the upper region of the vagina.
- O In the earliest stage of erosion, patches of mucous membrane are shed from the cervix. The following stages are usually associated with different degrees of healing. The primary lesion shows an ulcer; its surface lacks mucous membrane, the tissue is granular, and there may be many white blood cells and bacteria associated with it. Soon after the ulcer erupts, the body starts repairs by covering the exposed area with a new epithelial (covering) layer. An erosion may heal completely or partially or may recur. The erosion does not totally heal until the infection and discharge that caused it originally are eradicated.
- O Erosions are most prevalent in women during their menstrual years, in those who have had children, and during cervical or vaginal infections. They are less common in virgins and in older women who have experienced menopause. The erosion itself is relatively insignificant; occasionally, however, it may precede cervical cancer.
- O Erosions that bleed on trauma or have an irregular, bumpy (papillate) surface are generally regarded as of the more hazardous variety. Most smooth, round erosions do not require treatment, for they heal by themselves when the cause is removed. Larger erosions are lightly cauterized in spots to stimulate epithelial growth. Erosions found to be cancerous are usually removed surgically.



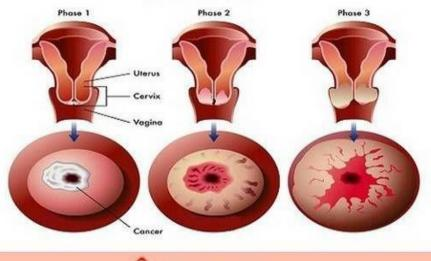




View of cervix through a speculum

\*ADAM.

# Cervical Erosion



# 0

### Zhong-Ba Hospital

#### CONCLUSION

- Yashtimadhu is not cultivated in Maharashtra .Since
  it is used in a large number of Ayurvedic
  formulations, the genuineness of the drug plays a
  key role in determining the quality and efficacy of
  the formulations.
- It concludes that preparation of yestimadhu churna pottali usefull in cervical erosion by its antiulcer and anti-inflammetory property.

#### REFERENCES

- A.K. Teltumbde, A.K. Wahurwagh, M.K. Lonare and T.M. Nesari. Effect of Yashtimadhu(Glycyrrhiza Glabra) on Intelligence and Memory Function in Male Adolescents. Scholars Journal of Applied Medical Sciences (SJAMS), 2013; 1(2): 90-95.
- 2. Donatella Pellati, Cristina Fiore, DecioArmanini, Mario Rassu, Giulio Bertiloni. In vitro effects of glycyrrhetinic acid on the growth of clinical isolates of Candida albicans. Phytotherapy Research, 2008; 23(4): 2. https://doi.org/10.1002/ptrr.2693 (accessed 9 December 2008).
- 3. Anonymous. The Ayurvedic Pharmacopoeia of India. Part-1, Vol. 3, Govt. of India. Ministry of health and Family welfare, Dept. of ISM&H(AYUSH), New Delhi, 2001; 227-40.

www.wjpmr.com Vol 8, Issue 7, 2022. ISO 9001:2015 Certified Journal 106